Considerations for Designing a Covid Response

Leah Brooks George Washington University

Jaclene Begley Fannie Mae Stan Veuger American Enterprise Institute

April 2021

The views expressed here are those of the authors and do not necessarily represent those of Fannie Mae.

Mission



 To improve the lives of people in Greater Washington area by studying the neighborhoods and communities of our region



Mission

 To improve the lives of people in Greater Washington area by studying the neighborhoods and communities of our region

We

- produce policy-relevant research on the Capital Region
- host events for the public on topical issues



Mission

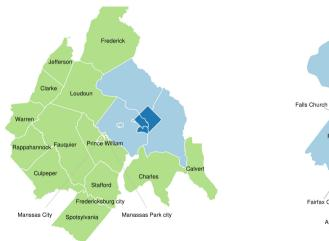
 To improve the lives of people in Greater Washington area by studying the neighborhoods and communities of our region

We

- produce policy-relevant research on the Capital Region
- host events for the public on topical issues

Show you our graphs, then explain how we made them

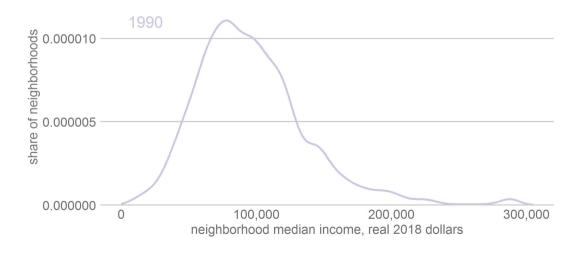
The Capital Region: Urban, Suburban, and Exurban Areas

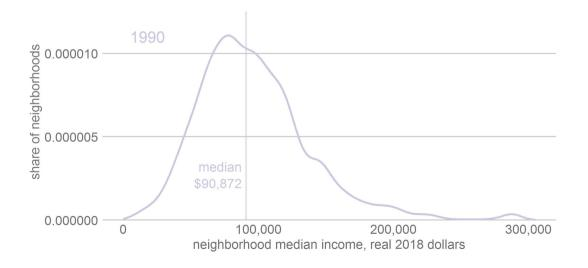


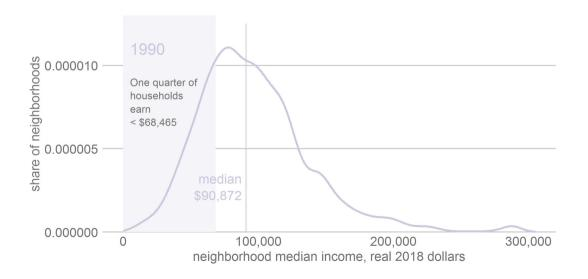


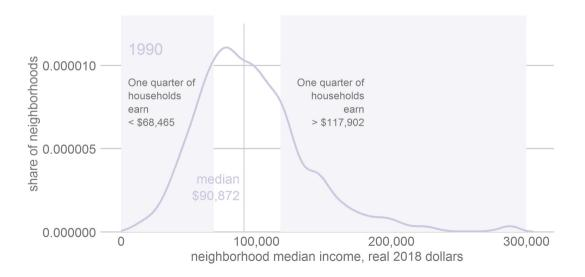
Questions as of Spring 2020

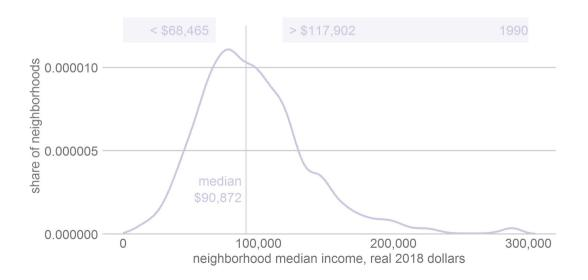
- 1. Are regional workers high income enough to withstand a big shock?
- 2. How viable is telework for the regional workforce?
- 3. Who can telework by sector, income, and location?
- 4. Areas of greatest concern: which areas are low telework potential and heavily rental?

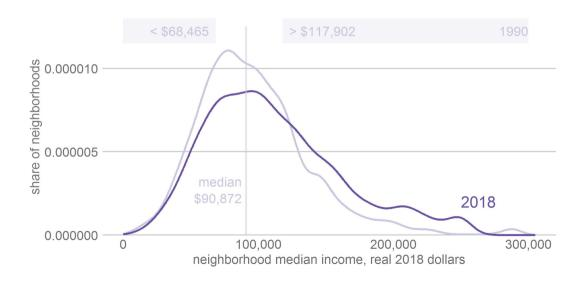


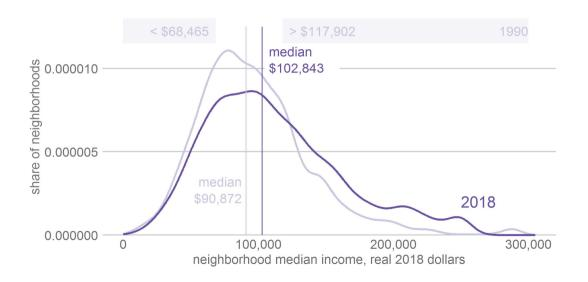


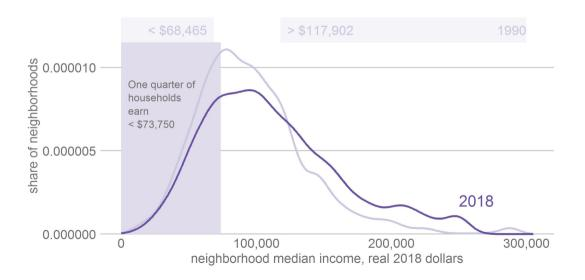


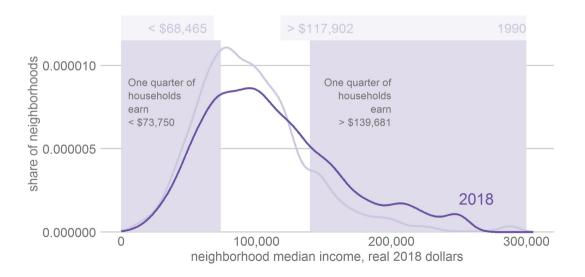


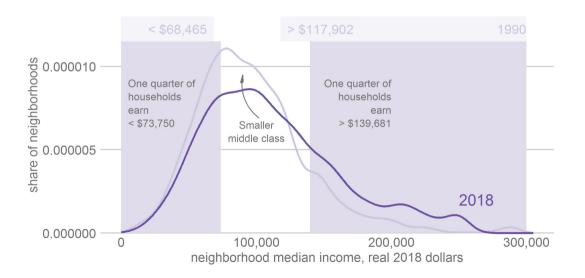


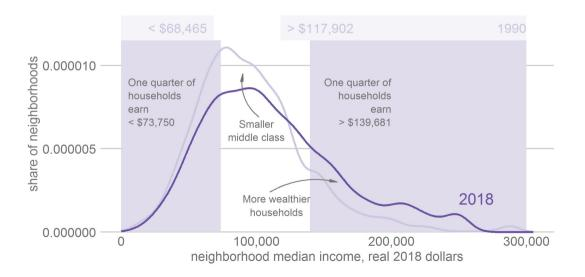




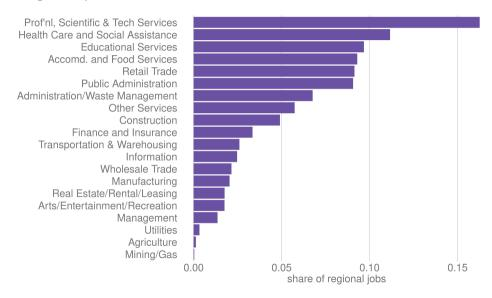




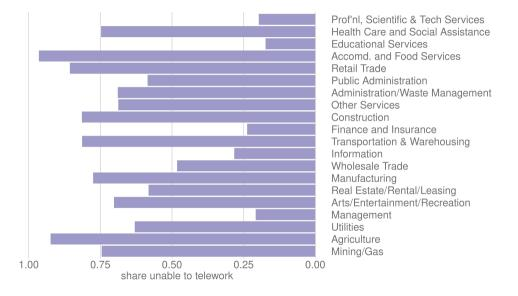




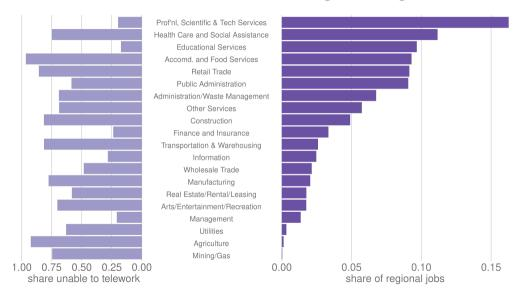
2 Region Specializes in Professional Services



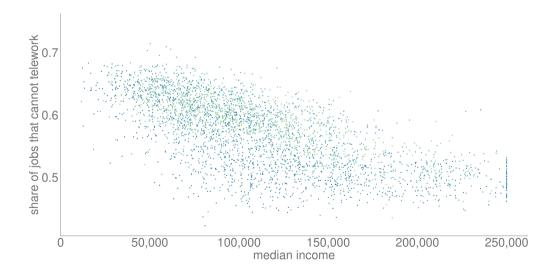
2 Many Regional Jobs Can Be Done From Home – But Some Cannot



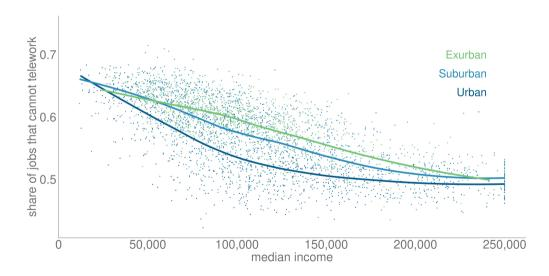
2 Telework is Difficult in Some of the Region's Largest Industries



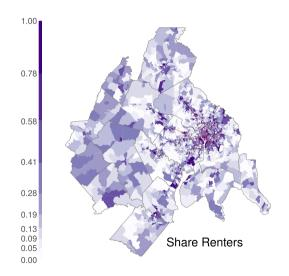
Telework More Likely in Higher Income Neighborhoods



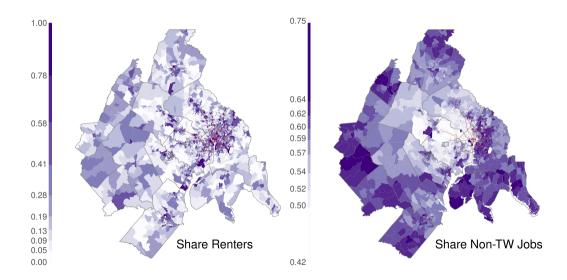
Same Income: Less Central Neighborhoods → Less Telework



4 Areas of Greatest Concern: Low Telework, High Share of Renters



4 Areas of Greatest Concern: Low Telework, High Share of Renters



Behind the Scenes

How Do We Make These?

Data

- Income
 - American Community Survey tract level data
- Jobs by residence
 - LODES block data
 - Glad federal workers are back in LODES
- Telework
 - Dingel and Neiman (2020) by industry

How Do We Make These?

Data

- Income
 - American Community Survey tract level data
- Jobs by residence
 - LODES block data
 - Glad federal workers are back in LODES
- Telework
 - Dingel and Neiman (2020) by industry

Methods

- R
- data loading
- data manipulation
- map and graph creation
- tidyverse, esp ggplot
 - for graphics
- sf
 - new-ish package for maps and spatial analysis

Thank you all for listening

Thanks to the Census for the great data